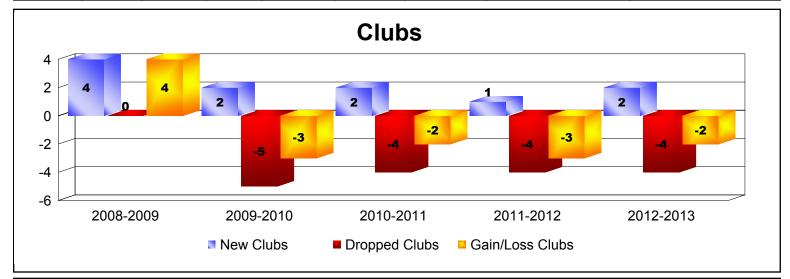
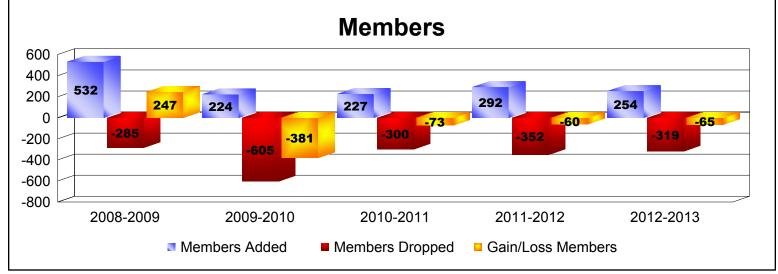
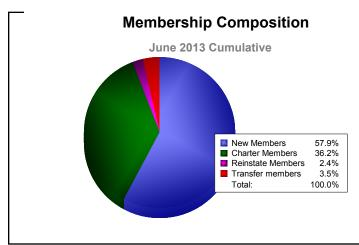
District 4 L3

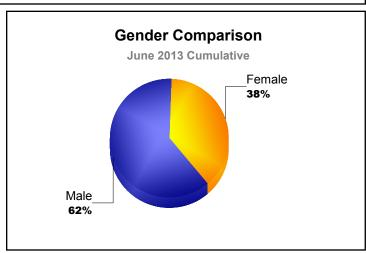
As of June 2013 Cumulative

Year	New Clubs	Dropped Clubs	Gain/ Loss Clubs	New Members	Charter Members	Reinstate Members	Transfer Members	Total Member Added	Total Members Dropped	Gain/ Loss Members
2008-2009	4	0	4	193	304	27	8	532	-285	247
2009-2010	2	-5	-3	155	48	18	3	224	-605	-381
2010-2011	2	-4	-2	166	41	14	6	227	-300	-73
2011-2012	1	-4	-3	217	23	45	7	292	-352	-60
2012-2013	2	-4	-2	147	92	6	9	254	-319	-65
Average	2	-3	-1	176	102	22	7	306	-372	-66









MBR0065 Page 1 of 1 9/12/2013 11:20:43AM